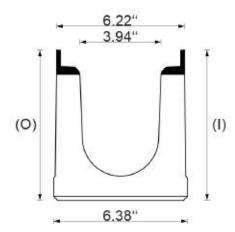



Number MAXI 100 Channel

Series MAX100

Trench Drain Channel MAXI 100







	Inlat	Outlet	Longth		Woight
Claus /Casti	Inlet	Outlet	Length	Danie Nie	Weight
Slope/Section	(inch)	(inch)	(inch)	Item No.	(lbs)
Basic Section	4.33	4.33	39.36	865-M4N00	61.73
1	4.33	4.53	39.36	865-M4S01	61.73
2	4.53	4.72	39.36	865-M4S02	63.49
3	4.72	4.92	39.36	865-M4S03	65.26
4	4.92	5.12	39.36	865-M4S04	67.02
5	5.12	5.31	39.36	865-M4S05	68.78
6	5.31	5.51	39.36	865-M4S06	70.55
7	5.51	5.71	39.36	865-M4S07	72.31
8	5.71	5.91	39.36	865-M4S08	74.07
9	5.91	6.1	39.36	865-M4S09	75.84
10	6.1	6.3	39.36	865-M4S10	77.6
Basic Section	6.3	6.3	39.36	865-M4N10	73.85
Basic Section	6.3	6.3	19.69	865-M4N105	37.48
Bottom Outlet	6.3	6.3	39.36	865-M4N10B	71.65
Side Outlet	6.3	6.3	19.69	865-M4N105S	35.27
11	6.3	6.5	39.36	865-M4S11	79.37
12	6.5	6.69	39.36	865-M4S12	81.13
13	6.69	6.89	39.36	865-M4S13	82.89
14	6.89	7.09	39.36	865-M4S14	84.66
15	7.09	7.28	39.36	865-M4S15	86.42
Basic Section	7.28	7.28	39.36	865-M4N15	85.98
Basic Section	7.28	7.28	19.69	865-M4N155	41.89
Bottom Outlet	7.28	7.28	39.36	865-M4N15B	83.77
Side Outlet	7.28	7.28	19.69	865-M4N155S	39.68





Specification

HYDROTEC MAXI 100 SERIES FIBER REINFORCED CONCRETE WITH A DUCTILE IRON EDGE 4" WIDTH DRAINAGE CHANNEL. WITH SLOPE, SUPPLIED BY TRENCH DRAIN SUPPLY.

DISCLAIMER - The customer and the customer's architects, engineers, consultants, and other professionals are completely responsible for the selection installation and maintenance of any product purchased from Trench Drain Supply and/or its manufacturers. TRENCH DRAIN SUPPLY MAKES NO WARRANTY, EXPRESS OR IMPLIED, AS TO THE SUITABILITY, DESIGN, MERCHANTIBILITY, OR FITNESS OF THE PRODUCT FOR CUSTOMERS APPLICATION. The drawing and information provided remain the property and copyright of the manufacturer listed. The manufacturer reserves the right to modify specification without notice.



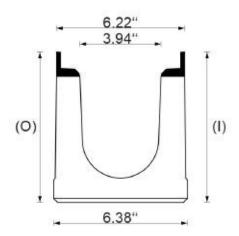
Number MAXI 100 Channel

Series

MAX100

Trench Drain Channel MAXI 100





	Inlet	Outlet	Length		Weight
Slope/Section	(inch)	(inch)	(inch)	Item No.	(lbs)
16	7.28	7.48	39.36	865-M4S16	88.18
17	7.48	7.68	39.36	865-M4S17	89.95
18	7.68	7.87	39.36	865-M4S18	91.71
19	7.87	8.07	39.36	865-M4S19	93.48
20	8.07	8.27	39.36	865-M4S20	95.24
Basic Section	8.27	8.27	39.36	865-M4N20	99.21
Basic Section	8.27	8.27	19.69	865-M4N205	50.71
Bottom Outlet	8.27	8.27	39.36	865-M4N20B	97
Side Outlet	8.27	8.27	19.69	865-M4N205S	48.5
21	8.27	8.46	39.36	865-M4S21	97
22	8.46	8.66	39.36	865-M4S22	98.77
23	8.66	8.86	39.36	865-M4S23	100.53
24	8.86	9.06	39.36	865-M4S24	102.29
25	9.06	9.25	39.36	865-M4S25	104.06
26	9.25	9.45	39.36	865-M4S26	105.82
27	9.45	9.65	39.36	865-M4S27	107.58
28	9.65	9.84	39.36	865-M4S28	109.35
29	9.84	10.04	39.36	865-M4S29	111.11
30	10.04	10.24	39.36	865-M4S30	112.88





Manufacturer



Specification

HYDROTEC MAXI 100 SERIES FIBER REINFORCED CONCRETE WITH A DUCTILE IRON EDGE 4" WIDTH DRAINAGE CHANNEL. WITH SLOPE, SUPPLIED BY TRENCH DRAIN SUPPLY.

DISCLAIMER - The customer and the customer's architects, engineers, consultants, and other professionals are completely responsible for the selection installation and maintenance of any product purchased from Trench Drain Supply and/or its manufacturers. TRENCH DRAIN SUPPLY MAKES NO WARRANTY, EXPRESS OR IMPLIED, AS TO THE SUITABILITY, DESIGN, MERCHANTIBILITY, OR FITNESS OF THE PRODUCT FOR CUSTOMERS APPLICATION. The drawing and information provided remain the property and copyright of the manufacturer listed. The manufacturer reserves the right to modify specification without notice.